



This ultra high efficiency LED large garage light delivers up to 111 lumens per Watt. An integrated motion/photo sensor option provides multi-level lighting control. Available in 70, 80 and 105W versions. Fixture measures 18" L x 18" W.

Color: Bronze Weight: 19.6 lbs

Project:	Туре:
Prepared By:	Date:

Driver Info		LED Info		
Туре	Constant Current	Watts	80W	
120V	N/A	Color Temp	5000K (Cool)	
208V	N/A	Color Accuracy	78 CRI	
240V	N/A	L70 Lifespan	100,000 Hours	
277V	N/A	Lumens	10,696 lm	
Input Watts	83.8W	Efficacy	127.6 lm/W	

# **Technical Specifications**

## Compliance

## UL Listed:

Suitable for wet locations

#### IP Rating:

Ingress protection rating of IP66 for dust and water

## **DLC Listed:**

This product is listed by Design Lights Consortium (DLC) as an ultra-efficient premium product that qualifies for the highest tier of rebates from DLC Member Utilities. Designed to meet DLC 5.1 requirements.

DLC Product Code: P4JBPZKR

## Electrical

# Driver:

Constant current, Class 2, 100 - 277V and 480V, 50/60 Hz, 120V: 0.68A, 208V: 0.42A,240V: 0.36A, 277V: 0.31A, 480V: 0.23A, surge protection 4kV, THD  $\leq$  20%, pF 90%

## **Dimming Driver:**

Driver includes dimming control wiring for 0-10V dimming systems. Requires separate 0-10V DC dimming circuit. Dims down to 10%.

# THD:

13% at 480V

#### **Power Factor:**

89.8% at 480V

#### Construction

#### Lens:

Frosted polycarbonate

## Gaskets:

High-temperature silicone

# Ambient Temperature:

Suitable for use in up to 40°C (104°F)

#### **Finish**

Formulated for high durability and long-lasting color

#### **Cold Weather Starting:**

The minimum starting temperature is -40°C (-40°F)

## **Thermal Management:**

Superior thermal management with external "Air-Flow" fins

#### Housing:

Die-cast aluminum and sheetmetal housing. Polycarbonate is affected by cleaning agents or other liquids containing partial solvents such as low molecular weight aldehydes and ethers, ketones, esters, aromatic hydrocarbons and perchlorinated hydrocarbons. Click here for a detailed list of damaging chemicals.

#### Mounting:

Die-cast aluminum backbox with (4) 1/2" conduit openings with plugs. Hinged tether for easy installation and wiring. Also accommodates 1/2" or 3/4" NPS pendants (provided by others).

#### Reflector:

Specular polycarbonate

## Green Technology:

Mercury and UV free. RoHS-compliant components.

## **LED Characteristics**

#### LEDs:

Long-life, high-efficacy, surface-mount LEDs

## **Color Consistency:**

7-step MacAdam Ellipse binning to achieve consistent fixture-to-fixture color



# **Technical Specifications (continued)**

## **Color Uniformity:**

RAB's range of Correlated Color Temperature follows the guidelines of the American National Standard for Specifications for the Chromaticity of Solid State Lighting (SSL) Products, ANSI C78.377-2017.

## Performance

#### Lifespan:

100,000-Hour LED lifespan based on IES LM-80 results and TM-21 calculations

# Wattage Equivalency:

Replaces 320W Metal Halide

#### Other

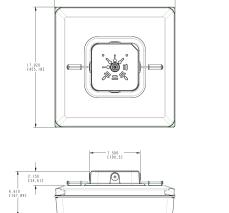
## Warranty:

RAB warrants that our LED products will be free from defects in materials and workmanship for a period of five (5) years from the date of delivery to the end user, including coverage of light output, color stability, driver performance and fixture finish. RAB's warranty is subject to all terms and conditions found at rablighting.com/warranty.

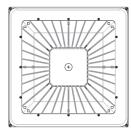
# **Buy American Act Compliance:**

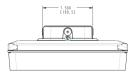
RAB values USA manufacturing! Upon request, RAB may be able to manufacture this product to be compliant with the Buy American Act (BAA). Please contact customer service to request a quote for the product to be made BAA compliant.

## **Dimensions**



17.920 [455,18]





## **Features**

Ultra-high efficiency

Pendant or surface mount

Low glare, vandal-resistant polycarbonate lens

20% uplight eliminates "cave effect"

100,000-Hour LED lifespan

5-Year, No-Compromise Warranty



Ordering Matrix								
Family	Wattage	Color Temp	Finish	Driver Options	Options	Other Options		
PRT	80			/480	/PCS4			
	30 = 30W (14" x 14") 42 = 42W (14" x 14") 55 = 55W (14" x 14") 70 = 70W (18" x 18") 80 = 80W (18" x 18") 105 = 105W (18" x 18")	Blank = 5000K Cool N = 4000K Neutral Y = 3000K Warm	Blank = Bronze W = White	Blank = 120-277V, 0-10V Dimming /480 = 480V, 0-10V Dimming	Blank = No Option /E = Battery Backup /WS = Multi-Level Motion Sensor for 14" /WS2 = Multi-Level Motion Sensor for 18" /PCS = 120V Swivel Photocell /PCS2 = 277V Swivel Photocell /PCS4 = 480V Swivel Photocell /LC = Lightcloud® Controller /LCS = Lightcloud® Sensor	Blank = Standard USA = BAA Compliant		
¹ Only available for 120-277V.								