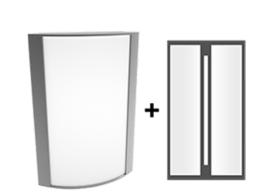
RAB



Textured Silver Frame with Frosted Lens with Grill Style #3

Note: Fixture will come fully assembled with the frame and lens shown above.

Proje	ect:	Туре:		
Prepared By:		Date:		
Driver Ir	nfo	LED Info		
Туре	Constant Current	Watts	25W	
120V 208V	0.22A 0.13A	Color Temp	2700K (Residential Warm)	

Color Accuracy 94 CRI

63

50,000 Hours

1,344 lm

51.9 lm/W

Compliance

Technical Specifications

UL Listed:

Suitable for damp locations. Recommended for indoor use only.

ADA Compliant:

Meets ADA Requirements for wall-mounted luminaires.

IESNA LM-79 &lm-80 Testing:

RAB LED luminaires and LED components have been tested by an independent laboratory in accordance with IESNAIm-79 andIm-80

Performance

Lifespan:

50,000-Hour LED lifespan based on IES LM-80 results and TM-21 calculations

Wattage Equivalency: Equivalent to 100W Incandescent

LED Characteristics

LEDs:

Long-life, high-efficacy, surface-mount LEDs; binned and mixed for uniform light output and color

Color Stability:

LED color temperature is warrantied to shift no more than 200K in color temperature over a 5-year period

Color Uniformity:

RAB's range of Correlated Color Temperature follows the guidelines of the American National Standard for Specifications for the Chromaticity of Solid State Lighting (SSL) Products, ANSI C78.377-2017.

Electrical

Driver:

Constant Current, Class 2, 120-277VAC, 50/60Hz, 350mA or 640mA

Dimming Driver: 0 - 10V (at 120-277V), TRIAC and ELV (at 120V only)

THD: 12.6% at 120V, 16.1% at 277V

Power Factor: 98.4% at 120V, 94.3% at 277V

Battery Backup Light Loss Factor: 0.18

Construction

Housing: Die-cast and extruded aluminum

Mounting: Wall mount with junction box included

Lens:

0.11A

0.1A

Input Watts 25.9W

240V

277V

Frosted polycarbonate with grill style #3. See installation sheet for cleaning instructions.

R9

L70 Lifespan

Lumens

Efficacy

Operating Temperature:

-20°C (-4°F) to 40°C (104°F)

Green Technology:

Mercury and UV free. RoHS-compliant components.

Finish:

Textured Silver using our environmentally friendly polyester powder coatings are formulated for highdurability and long-lasting color

Sensor Specifications

Capacitance Load: 400VA at 120VAC, 800VA at 230VAC, 1000VA at 277VAC

Operating Temperature: -20°C to +60°C (-4°F to +140°F)

Relay: Zero-cross relay

Maximum Mounting Height: 16.4 feet

Technical Specifications (continued)

Customizable Detection Area: 10, 50, 75 or 100%

Time Delay: 5s, 30s, 1min, 5min, 10min, 20min, 30min

Cut Off Period: 0s, 10s, 1min, 5min, 10min, 30min, 1hr, Bi-Level

Cut-Off Dimming level: 10, 20, 30, 50%

Cut-Off Power: Less than 1W

Daylight Threshold: About .2-5 fc for disabled

Sensor Principle: High Frequency

Microwave Frequency: 5.8GHz +/- 75MHz

Microwave Power: <0.2mW

Max Detection Range: 26 ft diameter at 16 ft mounting height

Detection Angle: About 30 to 150 degrees

Remote Control Accessory:

Adjust settings using remote control (catalog# MVSREM). Only available with 0-10V dimming driver options. <u>Remote control available here.</u>

Other

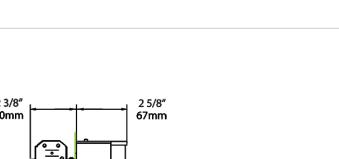
Warranty:

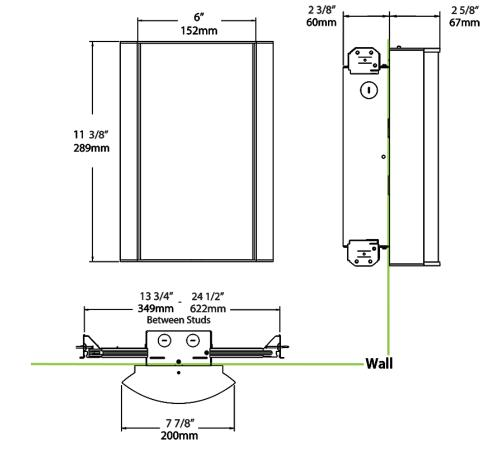
RAB warrants that our LED products will be free from defects in materials and workmanship for a period of five (5) years from the date of delivery to the end user, including coverage of light output, color stability, driver performance and fixture finish. RAB's warranty is subject to all terms and conditions found at <u>rablighting.com/warranty.</u>

Buy American Act Compliance:

RAB values USA manufacturing! Upon request, RAB may be able to manufacture this product to be compliant with the Buy American Act (BAA). Please contact customer service to request a quote for the product to be made BAA compliant.

Dimensions





RAB

Ordering Matrix								
Family	Lumen Package	CRI/Color Temp		Lens		Finish	Options	
HALVS	18L	927	-	FG3	-	S	/MVS	
	10L = 1000lm / 14W ¹ 18L = 1800lm / 25W ¹	940 = 90CRI, 4000K 935 = 90CRI, 3500K 930 = 90CRI, 3000K 927 = 90CRI, 2700K		F = Frosted (Standard) FG1 = Frosted with Grill Style #1 FG2 = Frosted with Grill Style #2 FG3 = Frosted with Grill Style #3 NL = Natural Leaves GL = Green Leaves TL = Toffee Leaves LW = Linen Hampton White LS = Linen Hampton White LS = Linen Hampton White LS = Linen Harbor MS = Metallic Spun Silver MC = Metallic Spun Silver MC = Metallic Spun Silver MC = Metallic Spun Gold CW = Crush Polar White CS = Crush Sedona MP = Mirage Platinum MA = Mirage Bronze		S = Silver A = Antique Bronze SA = Satin Nickel CU = Copper W = White K = Black	Blank = No Option /E2 = Battery Backup /MVS = Microwave Occupancy Sensor ² /BL = Bi-Level Control /LC = Lightcloud® Controller /MVS/E2 = Microwave Occupancy Sensor w/ Battery Backup ² /BL/E2 = Bi-Level Control w/ Battery Backup /LC/E2 = Lightcloud® Controller w/ Battery Backup	
¹ L	umen values are approx	kimations for models w	<i>ith a</i>	standard, frosted lens. Visit rabli ² Available only with grill p			based on your specific configuration.	