# **NUTP9 Series**

### 24V Side-Lit Non-Encapsulated LED Tape Light Source: 1.05W/ft. LED

70lm/ft.

### PRODUCT DESCRIPTION

24V Side-Lit LED Tape has the same performance features as the standard tape light, but instead of project the light straight, the light is projected to the side, parallel to the mounting surface of the tape. For example, when mounted under a cabinet in a horizontal position, the light projects sideways toward the back splash with minimal LED image on the counter top.

### FEATURES

- Available in 16' roll, 12" section, and 4" section
- · 70 lumens per foot
- $\cdot$  Separable every 12", easily disconnected and connected without soldering
- Field cuttable every 4" or 6 LEDs
- · Easy to install; pre-applied 3M™ tape or 15 acrylic mounting clips (included with roll)
- Single color illumination in 2700K or 3000K
- No soldering or additional wiring is required

### **INCLUDED WITH EVERY 16' ROLL**

(1) 16' Tape Light Roll with 12" separable sections, (15) Acrylic Mounting Clips with screws [NATL-401], and (1) 9" Power Line Interconnector [NATL-509].

### SPECIFICATION

**Construction:** The tape can be cut every 4" at marked intervals, cutting does not effect circuit. LED Tape Light is also separable every 12", simply separate pieces as this eliminates soldering when using partial rolls.

Mounting: Each Tape Light includes pre-applied 3M<sup>™</sup> adhesive tape for simple installation. Optional channels and clear acrylic clips are available.

### LIMITATIONS

- · Not rated or warranted for enclosed applications
- · Tape light and most accessories are not rated for in-wall installation (NATL-W16-2 is rated for in-wall installations)
- Do not install in where LED chips are exposed to direct sunlight, as damage to the phosphor will occur

### ELECTRICAL

Input Voltage: 24V Lumens / Wattage: 70Im / 1.05W per foot Color Temperature: 2700K or 3000K Color Rendering Index: 80 CRI Operating Temperature: -25°C to 45°C Dimming: Dimmable with Dimmable LED Driver Maximum Run Length: 64'

#### LABELS AND LISTINGS

- cULus Listed for Damp Locations
- 3-Year Limited Warranty





Project

Catalog No.

### Notes

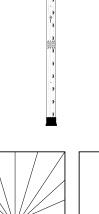
### **PRODUCT IMAGES & DIMENSIONS**





⅓6" depth

0.394" width



Standard Tape



### 24V Side-Lit Non-Encapsulated LED Tape Light

Length / Finish	CCT / CRI	Section Length
NUTP9-16LED = 16' Roll / Amber finish	27 = 2700K / 80 CRI	(blank) = 16' Roll
NUTP9-LED = Section / Amber finish	<b>30</b> = 3000K / 80 CRI	/4 = 4" Section
		/12 = 12" Section

Example: NUTP9-LED30/12 = 12" 24V Side-Lit LED Tape Light, 3000K / 80 CRI

NORA

6505 Gayhart Street, Commerce, CA 90040 Tel 800.686.6672 | www.noralighting.com | e-mail: nora@noralighting.com © 2023 Nora Lighting, Inc. All rights reserved. Specifications subject to change without notice.

# **NUTP9 Series**

24V Side-Lit Non-Encapsulated LED Tape Light Accessories



"Y" Splitter Cable

NATL-300W Allows splitting the Tape Light from a run or driver, into two separate runs.



X-Splitter Cable

NATL-301W

Allows splitting the Tape Light from a run or driver, into three separate runs.



Interconnection Cable

NATL-202W NATL-206W NATI -218W NATL-236W NATL-272W

2" Cable

6" Cable

18" Cable

36" Cable

72" Cable

Allows easy linking of two Tape Light sections. Cables are flexible and can be moved in any direction, or be joined together for custom lengths.



Power Line Interconnector

Туре Project

Notes

Catalog No.

NATI-509W 9" Cable Connects any Tape Light run to a driver. (1) Power line interconnector is included with every Tape Light roll/kit.




Power Line Interconnector with On/Off Switch

NATL-511W 11" Cable Allows individual switching on any Tape Light run, and connect LED Tape Light run directly to LED Driver.



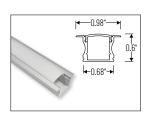
Shrink Wrap Tube

NATL-400 Pack of 5 Seals connection made in the field Necessary to maintain cULus listing. Two shrink wrap tubes are included with every Tape Light roll and section.



4' Shallow Recessed Channel

#### NATI-C23A Aluminum Used to mount tape light recessed in a surface. Plastic diffuser and end caps included. Field cuttable.



4' Deep Recessed Channel

#### NATL2-C25A Aluminum

Used to mount tape light recessed in a surface. Diffused lens, end caps and mounting hardware are included. Field cuttable.



End Cap NATL-403 NATL-403W

Covers open end of Tape Light.



### 4' Shallow Recessed Channel

NATI 2-C23A Aluminum Used to mount tape light recessed in a surface. Diffused lens, end caps and mounting hardware are included. Field cuttable.



Aluminum NATL-C26W White

Used to mount tape light to various surfaces. Plastic diffuser and end caps included. Field cuttable.



**Clear Acrylic Mounting Clips** 

### NATL-401

Black

White

Use in conjunction with adhesive backing to attach Tape Light to a surface. Pack of 15 clear acrylic mounting clips are included with every Tape Light roll.



4' Shallow Channels

NATL-C24A	Aluminum
NATL-C24B	Black
NATI-C24W	White

Used to mount tape light to various surfaces. Plastic diffuser and end caps included. Field cuttable.



### 4' Deep Channel

NATL2-C26A Aluminum Used to mount tape light to various surfaces. Diffused lens, end caps and mounting hardware are included. Field cuttable.



4' Plastic Channel

Mounts Tape Light to various surfaces. Tape Light snaps into the channel.




4' Shallow Channel

### NATL2-C24A

Used to mount tape light to various surfaces. Diffused lens, end caps and mounting hardware are included. Field cuttable.

Aluminum




### 4' J-Style Channel

NATL-C27A Aluminum Used to mount tape light to various surfaces. Field cuttable.



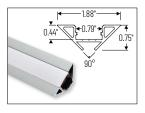
Mounting Clips for Channels

NATL-CMC Pack of 15 Mounting clips for NATL-C23, NATL-C24 and NATL-C27. Pack includes 15 mounting clips.



4' Deep Recessed Channel

NATL-C25A Aluminum Used to mount tape light recessed in a surface. Plastic diffuser and end caps included. Field cuttable.



4' Corner Channels

NATL-C28A	Aluminum
NATL-C28B	Black
NATL-C28W	White

Plastic diffuser and End caps included. Field cuttable



© 121800.686.6672 | www.noralighting.com | e-mail: nora@noralighting.com © 2023 Nora Lighting, Inc. All rights reserved. Specifications subject to change without notice.











## NUTP9 Series 24V Side-Lit Non-Encapsulated LED Tape Light Drivers & Accessories



Direct Plug-In LED Driver

NATL-524W NATL-545W Input Voltage: 120V

24V 24W

24V 45W

Cable Length: 6'



Direct Plug-In LED Driver

 NATL-596W
 24V 96W

 Input Voltage: 120V
 Input Wire: 5' Cord and Plug

 Output Wire: 44" Power line connector



Class II Hardwire LED Driver

NATL-5100HW 24V 81.6W Input Voltage: 120-240V Dimming: Non-Dimmable Includes: 10' Power Line Connector



Class II Hardwire LED Driver 0-10V Dimming

Type Project

Notes

Catalog No.

NATL-5096-24-HWD10 24V 81.6W Input Voltage: 120-277V Dimming: 0-10V

Includes: 10' Power Line Connector



Class II Hardwire LED Driver ELV Dimming

NATLED-5040HW NATLED-5075HW

24V 75W

24V 40W

Input Voltage: 120V Dimming: ELV Includes: 10' Power Line Connector

Touch Dimmer with Memory

72W max., no power fail memory, touch

NATL-518W

on/off and hold to dim.



Class II Hardwire LED Driver with Breakers, MLV Dimming

NMT-303/24C2D1 120V/24V NMT-303/24C2D2 277V/24V

Input Voltage: 120V or 277V Dimming: Magnetic Low Voltage Breakers: (3) 100W NOTE: Power Line Connector(s) not included



Class II Hardwire LED Driver with Regulator, MLV Dimming

 NMTD-60/24D
 24V 60W

 NMTD-96/24D
 24V 96W

Input Voltage: 120-277V Dimming: Magnetic Low Voltage Regulator: Integral regulator for constant current and voltage Includes: 10' Power Line Connector



NEXUS<sup>®</sup> All-in-One LED Driver and Dimmer

 NATL-SWEX60/24A
 24V 60W

 NATL-SWEX100/24A
 24V 100W

Input Voltage: 120V Dimming: Integral Dimmer Description: Eliminates the driver and allows 120V input and 24V output from a single gang box. 100-5% dimming and on/off switch.



Power Line Connector

NALTL-10 Naltl-30	10' Power Line 30' Power Line	
For use with Class II drivers. Carries output from driver, requires power line		
interconnectors		

NATL-302W 5" Splitter

Splits power line connector into two separate leads, requires power line cable.



2' Wire Raceway

NATL-422B	Black
NATL-422W	White

Field-cuttable plastic. Includes wire channel with double faced tape and cover.



Low Voltage Splice Box

NATL-415W

Use to join low voltage lead to power line connector.



Terminal Block

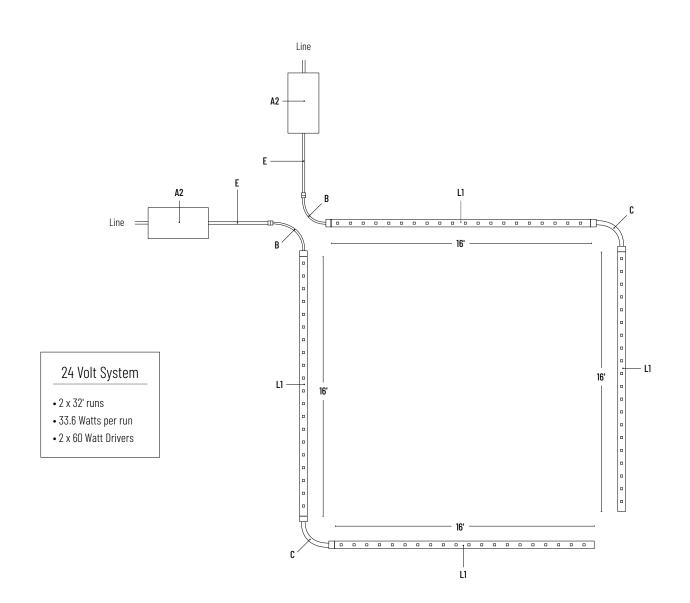
NATL-407	4-Way 2-³⁄₀"L x 1-½®"W x ⅔®"D
NATL-408	8-Way 4"L x 1-½®"W x ⅔"D



Wire Clip, Plastic - 10pk

NATL-404W	J-Clip
NATL-405W	Over the Wire
NATL-406W	Square Clip

	Туре
	Project
<b>NUTP9 Series</b> 24V Side-Lit Non-Encapsulated LED Tape Light - Sample Layout	Catalog No.
	Notes



	DESCRIPTION	ITEM #
A2	24V 45W Plug-In LED Driver	NATL-545W
В	24V 9" Power Line Interconnector (one included with each Tape Light roll)	NATL-509
С	2" Interconnection Cable 6" Interconnection Cable 18" Interconnection Cable 36" Interconnection Cable 72" Interconnection Cable	NATL-202 NATL-206 NATL-218 NATL-236 NATL-272
E	10' Power Line Connector (one included with Class II drivers) 30' Power Line Connector	NALTL-10 NALTL-30
L1	24V 16' LED Tape Light Rolls (Disconnect every 12" or can be cut every 4", contains (16) 12" segments)	(4) NUTP9-16LED(CCT)
*Note: All drivers require power line interconnector to connect to tape.		

