NPR-4RPH

4" Pearl LED Round Fixed Pinhole Retrofit

Source: 12W LED 950lm

Type Project Catalog No. Notes

PRODUCT DESCRIPTION

Pearl LED Retrofit series is cULus classified for use in existing IC or Non-IC housings manufactured by Nora and others. The 4" retrofit luminaires deliver up to 950 lumens with 2" pinhole to focus the beam spread through small opening. Available in fixed downlight or adjustable.

FEATURES

- · Comfort Dim (warm dimming) is available in 750lm only
- · 2700K, 3000K, 3500K, 4000K @ 90+ CRI
- Field changeable optics included (Spot, Narrow Flood and Flood - installed)
- · Integral dimmable driver
- Includes medium base socket adapter for easy retrofitting in 4" recessed housings
- 5-year limited warranty
- · ENERGY STAR certified
- cULus classified for wet locations

SPECIFICATION

Construction: Trims are constructed of heat dissipating, die-cast aluminum. The aluminum die-cast LED heat sink is threaded to fit the trim and transfer heat.

Mounting: Reflector includes friction blades to mount securely to housing.

OPTICS

Three field changeable optics (spot, narrow flood and flood) are included with each LED module. Premium 22° and 26° TIR optics are also available.

ELECTRICAL

Input Voltage: 120V

Lumens / Wattage: 950lm / 12W (750lm w/ Comfort Dim) **Color Temperature:** 2700K, 3000K, 3500K, 4000K

Color Rendering Index: 90+CRI

Beam Spread: 28° Spot, 38° Narrow Flood, 53° Flood

Operating Temperature: 0°C to 25°C **Lifetime:** 50,000 hours @ L70

Comfort Dim: Comfort Dim color tunes the temperature from a bright 3100K, to a romantic and comfortable 2000K on a gradual, even curve. Available in 750lm only.

Dimming: Triac (leading edge) or ELV (trailing edge)

Click Here or check complete dimmer list at

www.NoraLighting.com in the "Compatibility" page under

"Resources" tab

COMPATIBLE HOUSINGS

Pearl retrofits are compatible with most 4" IC and Non-IC housings by Nora and others.

Fire Box

NFBIC-4LMRATA* ICAT Dedicated LED
NFBIC-4INCATA ICAT Line Voltage

New Construction

NSIC-4LMRAT* Max. Adjustability ICAT Dedicated LED
NHIC-4LMRAT* ICAT Dedicated LED
NHIC-4LMRAT/277* ICAT Dedicated LED, 277V

(includes step-down transformer)

NSIC-4010AT ICAT Line Voltage

NS-4010AT AT Line Voltage

NHIC-4G24AT ICAT GU24

Remodel

NHPIC-4LMPAT* ICAT Podicated

NHRIC-4LMRAT* ICAT Dedicated LED
NSRIC-4040AT ICAT Line Voltage
NSR-4040AT AT Line Voltage

* Nora Dedicated LED housings are cULus listed for use only with Nora LED Retrofits.

Retrofit: Pearl retrofit series includes medium base screw-socket adapter (NRA-211SM) for retrofitting into existing medium base downlight housings. GU24 socket adapter is available for use with GU24 housings, must specify NRA-212SM.

Accessories: Luminaires can accommodate (1) hex louver and (1) translucent deco collar or opaque snoot, no accessory holder is required, see accessories page.

LABELS AND LISTINGS

- · cULus classified for Wet Locations
- · ENERGY STAR certified
- · RoHS compliant
- 5-Year Limited Warranty
- Certified to the high efficacy requirements of California Title 24 JA8-2022















Performance Data			
Part Number	Lumens	CCT	Optic
NPR-4RPH30XWW	989lm	3000K	Spot
NPR-4RPH30XWW	983lm	3000K	Narrow
NPR-4RPH30XWW	951lm	3000K	Flood

Delivered lumens will vary depending on CCT, optic and finish

PRODUCT IMAGES & DIMENSIONS included

NPR-4RPH Round Adjustable Pinhole Non-Adjustable







Black Pinhole Matte Powder White Flange



HZMPWHaze Pinhole
Matte Powder White Flange



MPWMatte Powder White Pinhole
Matte Powder White Flange

4" Pearl LED Round Fixed Pinhole Retrofit

Trim Type	Color Temperature	Finish
NPR-4RPH = Round Fixed Pinhole	27X = 2700K	BB = Black / Black
	30X = 3000K	BMPW = Black / Matte Powder White
	35X = 3500K	HZMPW = Haze / Matte Powder White
	40X = 4000K	MPW = Matte Powder White
	CDX = Comfort Dim	

Example: NPR-4RPH27XMPW = 4" Pearl LED Round Fixed Pinhole Retrofit, 2700K, Matte Powder White finish



4" Pearl LED Retrofit Accessories

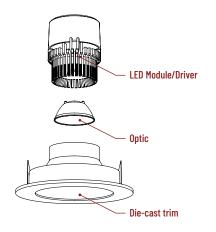
Pearl LED Round Fixed Pinhole Retrofit

Type
Project
Catalog No.
Notes

FIELD CHANGEABLE OPTICS

Pearl luminaires include spot, narrow flood and flood optics. Optics can be changed in the field by removing LED module from die-cast trim. Replacement optics include an optional frosted lens.

Note: Premium TIR optics are not compatible with Comfort Dim LED modules.





Frosted Filter-Optic

NIO-REFL38FR 60° Optic NIO-REFL60FR 73° Optic

Replaces optics that are included with each LED module.



Premium TIR Optics

 NIO-REFLTIR15
 22° Optic

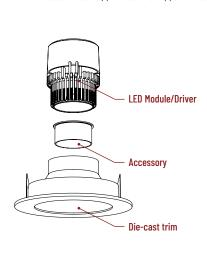
 NIO-REFLTIR25
 26° Optic

Premium TIR (total internal reflection) optics create optimal spot and narrow flood beam spread.

Not compatible with Comfort Dim (CDX) LED module

ACCESSORIES

Pearl accessories can be added at any point in the design process. Accessories easily install between LED module and die-cast trim. Luminaire will accommodate (1) hex louver and (1) collar accessory, no accessory holder required.





Translucent Decorative Collar

NIO-AS14(color) %" length
NIO-AS19(color) %" length
NIO-AS26(color) 1" length
Color:

AM (amber), BLU (blue), FR (frosted), R (red)

Translucent collars color the aperture with the specified color while producing white general light. Collars are available in different lengths. Use to add interest, create a theme, match a theme or define a space.



Opaque Collar Snoot

MPW (matte powder white), WH (white)

Opaque snoot greatly reduces aperture brightness while preserving light output.



Hex Cell Louver

NIO-HC Black

Hex cell louver subtly reduces aperture brightness by reducing light output by about 20%.



PHOTOMETRICS

4" Pearl LED Round Fixed Pinhole Retrofit

Type

Project

Catalog No.


Notes

Test Information

Test Number: NTR1536 Part Number: NPR-4PH30XXWW Beam Spread: 28° Spot Lumens: 989Im

Wattage: 11.62W Efficacy: 85lpw CCT / CRI: 3000K

CCT / CRI: 3000K / 90 CRI Spacing Criteria (0º-180): 0.48 Spacing Criteria (90º-270): 0.48



Illuminance at a Distance

Distance from Luminaire	FC at Nadir	Beam Diameter
4'	165fc	2'
6'	73.3fc	3'-1"
8'	41.2fc	4'-1"
10'	26.4fc	5'-1"
12'	18.3fc	6'-1"

Zonal Lumen Summary

Zona: Zamon oanmarj		
Zone	Lumens	% Luminaire
0-30	771	77.9
0-40	824	83.3
0-60	915	92.5
0-90	987	99.7
90-180	3	0.3
0-180	989	100

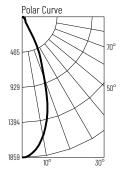
Candela Table

Candela Table	
Vertical Angles	Candela
0	2639
5	2432
15	1221
25	514
35	80
45	61

Test Information

Test Number: NTR1537 Part Number: NPR-4RPH30XXWW Beam Spread: 38° Narrow Flood Lumens: 983Im

Lumens: 983Im
Wattage: 11.66W
Efficacy: 84Ipw
CCT / CRI: 3000K / 90 CRI
Spacing Criteria (0º-180): 0.64
Spacing Criteria (90º-270): 0.64



Illuminance at a Distance

Distance from Luminaire	FC at Nadir	Beam Diameter
4'	116fc	2'-10"
6'	51.6fc	4'-2"
8'	29fc	5'-7"
10'	18.6fc	7'
12'	12.9fc	8'-4"

Zonal Lumen Summary

Zone	Lumens	% Luminaire
0-30	757	77
0-40	811	82.5
0-60	905	92.1
0-90	980	99.8
90-180	2	0.3
0-180	983	100

Candela Table

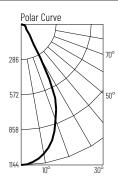
Vertical Angles	Candela
0	1859
5	1789
15	1305
25	557
35	80
45	61

Test Information

Test Number: NTR1538 Part Number: NPR-4RPH30XXWW Beam Spread: 53° Flood

Lumens: 951lm Wattage: 11.71W Efficacy: 81lpw

CCT / CRI: 3000K / 90 CRI Spacing Criteria (0º-180): 0.86 Spacing Criteria (90º-270): 0.86



Illuminance at a Distance

Distance from Luminaire	FC at Nadir	Beam Diameter
4'	71.5fc	4'
6'	31.8fc	6'
8'	17.9fc	7'-11"
10'	11.4fc	9'-11"
12'	8fc	11'-11"

Zonal Lumen Summary

Zone	Lumens	% Luminaire
0-30	658	69.2
0-40	764	80.3
0-60	867	91.1
0-90	949	99.8
90-180	2	0.2
0-180	951	100

Candela Table

Vertical Angles	Candela
0	1144
5	1124
15	978
25	660
35	151
45	72

Lumen Output Multipliers

Color Temperature: 2700K (0.97), 3000K (1.00), 3500K (1.05), 4000K (1.09)