## **NPR-4RNDC**

4" Pearl LED Round Retrofit Reflector with Round Aperture

Source: 12W LED 1200lm

PRODUCT DESCRIPTION

#### COMPATIBLE HOUSINGS

Pearl retrofits are compatible with most 4" IC and Non-IC housings by Nora and others.

#### Fire Box

NFBIC-4LMRATA\* ICAT Dedicated LED MFBIC-4INCATA ICAT Line Voltage

# New Construction

NSIC-4LMRAT\* Max. Adjustability ICAT Dedicated LED

ICAT Dedicated LED NHIC-4LMRAT\* NHIC-4LMRAT/277\* ICAT Dedicated LFD, 277V

(includes step-down transformer) ICAT Line Voltage NSIC-401QAT NS-401QAT AT Line Voltage NHIC-4G24AT ICAT GU24 <u>Remodel</u>

ICAT Dedicated LED NHRIC-4LMRAT\* NSRIC-404QAT ICAT Line Voltage NSR-404QAT AT Line Voltage

\* Nora Dedicated LED housings are cULus listed for use only with Nora LED Retrofits.

Retrofit: Pearl retrofit series includes medium base screw-socket adapter (NRA-211SM) for retrofitting into existing medium base downlight housings. GU24 socket adapter is available for use with GU24 housings, must specify NRA-212SM.

Accessories: Luminaires can accommodate (1) hex louver and (1) translucent deco collar or opaque snoot, no accessory holder is required, see page 2.

## LABELS AND LISTINGS

- cULus classified for Wet Locations
- **ENERGY STAR certified**
- RoHS compliant
- 5-Year Limited Warranty
- Certified to the high efficacy requirements of California Title 24 JA8-2022















#### **Performance Data** Part Number Lumens CCT **Optic** NPR-4RNDC30XMPW 1218Im 4000K Spot NPR-4RNDC30XMPW 1225lm 4000K Narrow NPR-4RNDC30XMPW 1200lm 4000K Flood

Delivered lumens will vary depending on CCT, optic and finish

#### **PRODUCT IMAGES & DIMENSIONS**

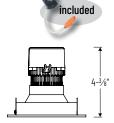
Type

Project

Notes

Catalog No.





#### NPR-4RNDC

Round Reflector with Round Aperture Non-Adjustable





BB Black Reflector Black Flange





R7 Bronze Reflector Bronze Flange

**CHMPW** Champagne Haze Reflector Matte Powder White Flange





Specular Clear Reflector Matte Powder White Flange

HW Haze Reflector White Flange





H7MPW Haze Reflector Matte Powder White Flange

MPW Matte Powder White Reflector Matte Powder White Flange



Natural Metal Reflector Natural Metal Flange

ww White Reflector White Flange

# cut-off. **FEATURES**

Comfort Dim (warm dimming) is available in 900lm only

Pearl LED Retrofit series is cULus classified for use in

with deep regressed cone reflector for optimal visual

existing IC or Non-IC housings manufactured by Nora and

others. The 4" retrofit luminaires deliver over 1200 lumens

- 2700K, 3000K, 3500K, 4000K @ 90+ CRI
- Field changeable optics included (Spot, Narrow Flood and Flood - installed)
- Integral dimmable driver
- Includes medium base socket adapter for easy retrofitting in 4" recessed housings
- 5-year limited warranty
- **ENERGY STAR certified**
- cULus classified for wet locations

#### **SPECIFICATION**

Construction: Trims are constructed of heat dissipating, die-cast aluminum. The aluminum die-cast LED heat sink is threaded to fit the trim and transfer heat.

Mounting: Luminaire includes friction blades to mount securely to housing.

#### **OPTICS**

Three field changeable optics (spot, narrow flood and flood) are included with each LED module. Premium 22° and 26° TIR optics are also available.

#### **ELECTRICAL**

Input Voltage: 120V

Lumens / Wattage: 1200lm / 12W (900lm w/ Comfort Dim) Color Temperature: 2700K, 3000K, 3500K, 4000K

Color Rendering Index: 90+CRI

Beam Spread: 29° Spot, 44° Narrow Flood, 61° Flood

Operating Temperature: 0°C to 25°C **Lifetime:** 50,000 hours @ L70

Comfort Dim: Comfort Dim color tunes the temperature from a bright 3100K, to a romantic and comfortable 2000K on a gradual, even curve. Available in 900lm only. Dimming: Triac (leading edge) or ELV (trailing edge) Click Here or check complete dimmer list at

www.NoraLighting.com in the "Compatibility" page under "Resources" tab

#### 4" Pearl LED Round Retrofit Reflector with Round Aperture

Color Temperature NPR-4RNDC = Round Reflector with Round Aperture

27X = 2700K 30X = 3000K35X = 3500K**40X** = 4000K

CDX = Comfort Dim

BB = Black / Black BW = Black / White

BZ = Bronze / Bronze

CHMPW = Champagne / Matte Powder White CMPW = Specular Clear / Matte Powder White

HW = Haze / White

**HZMPW** = Haze / Matte Powder White MPW = Matte Powder White NN = Natural Metal / Natural Metal WW = White / White

Example: NPR-4RNDC27XWW = 4" Pearl LED Round Retrofit Reflector with Round Aperture, 2700K, White finish

# **Pearl LED Retrofit Accessories**

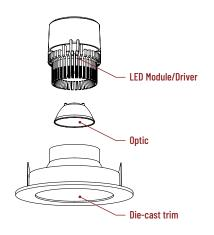
4" Pearl LED Round Retrofit Reflector with Round Aperture

уре	
roject	
atalog No.	
· · · · •	

#### FIELD CHANGEABLE OPTICS

Pearl luminaires include spot, narrow flood and flood optics. Optics can be changed in the field by removing LED module from die-cast trim. Optional frosted and TIR optics are also available.

Note: Premium TIR optics are not compatible with Comfort Dim LED modules.





## Frosted Filter-Optic

NIO-REFL38FR 60° Optic NIO-REFL60FR 73° Optic

Replaces optics that are included with each LED module.



## Premium TIR Optics

 NIO-REFLTIR15
 22° Optic

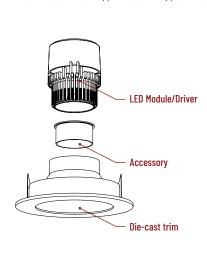
 NIO-REFLTIR25
 26° Optic

Premium TIR (total internal reflection) optics create optimal spot and narrow flood beam spread.

Not compatible with Comfort Dim (CDX) LED module

#### **ACCESSORIES**

Pearl accessories can be added at any point in the design process. Accessories easily install between LED module and die-cast trim. Luminaire will accommodate (1) hex louver and (1) collar accessory, no accessory holder required.





## Translucent Decorative Collar

 NIO-AS14(color)
 5/6" length

 NIO-AS19(color)
 5/4" length

 NIO-AS26(color)
 1" length

 Color:
 1" length

AM (amber), BLU (blue), FR (frosted), R (red)

Translucent collars color the aperture with the specified color while producing white general light. Collars are available in different lengths. Use to add interest, create a theme, match a theme or define a space.



## Opaque Collar Snoot

 NIO-AS14(color)
 %" length

 NIO-AS19(color)
 %" length

 NIO-AS26(color)
 1" length

 Color:
 "

Opaque snoot greatly reduces aperture brightness while preserving light output.

MPW (matte powder white), WH (white)



## Hex Cell Louver

NIO-HC Black

Hex cell louver subtly reduces aperture brightness by reducing light output by about 20%.



## **PHOTOMETRICS**

## 4" Pearl LED Round Retrofit Reflector with Round Aperture

Туре

**Project** 


Catalog No.

Notes

### **Test Information**

Test Number: NTR1885R1 Part Number: NPR-4RNDC40XWW Beam Spread: 29° Spot Lumens: 1218Im Wattage: 11.89W

Efficacy: 102pw CCT / CRI: 4000K / 90 CRI Spacing Criteria (0°-180°): 0.48 Spacing Criteria (90°-270°): 0.48



## Illuminance at a Distance

Distance from Luminaire	FC at Nadir	Beam Diameter
4'	177fc	2'
6'	78.7fc	3'
8'	44.2fc	4'-1"
10'	28.3fc	5'-1"
12'	19.7fc	6'-1"

#### Zonal Lumen Summary

•		
Zone	Lumens	% Luminaire
0-30	928	76.2
0-40	1122	92.1
0-60	1194	98.1
0-90	1218	100
90-180	0	0
0-180	1218	100

#### Candela Table

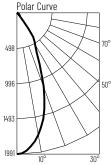
Candela Table		
Candela		
2831		
2547		
1324		
716		
346		
58		

## **Test Information**

Test Number: NTR1886R1 Part Number: NPR-4RNDC40XWW Beam Spread: 44° Narrow Flood Lumens: 1225Im

Spacing Criteria (90°-270°): 0.7

Wattage: 11.91W Efficacy: 103pw CCT / CRI: 4000K / 90 CRI Spacing Criteria (0°-180°): 0.7



#### Illuminance at a Distance

Distance from Luminaire	FC at Nadir	Beam Diameter
4'	124fc	3'-2"
6'	55.3fc	4'-10"
8'	31.1fc	6'-5"
10'	19.9fc	8'
12'	13.8fc	9'-7"

#### Zonal Lumen Summary

Zone	Lumens	% Luminaire
0-30	932	76.1
0-40	1128	92.1
0-60	1200	98
0-90	1225	100
90-180	0	0
0-180	1225	100

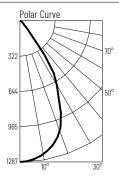
#### Candela Table

Vertical Angles	Candela	
0	1991	
5	1906	
15	1444	
25	771	
35	338	
45	55	
•		

## **Test Information**

Test Number: NTR1887R1 Part Number: NPR-4RNDC40XWW Beam Spread: 61° Flood Lumens: 1200Im Wattage: 11.94W Efficacy: 100pw

Efficacy: IUUpw CCT / CRI: 4000K / 90 CRI Spacing Criteria (0°-180°): 0.94 Spacing Criteria (90°-270°): 0.94



#### Illuminance at a Distance

Distance from Luminaire	FC at Nadir	Beam Diameter
4'	80.5fc	4'-8"
6'	35.8fc	7'-1"
8'	20.1fc	9'-6"
10'	12.9fc	11'-11"
12'	8.9fc	14'-2"

## Zonal Lumen Summary

Zone	Lumens	% Luminaire
0-30	838	69.9
0-40	1089	90.8
0-60	1173	97.8
0-90	1200	100
90-180	0	0
0-180	1200	100

#### Candela Table

Vertical Angles	Candela
0	1287
5	1268
15	1146
25	875
35	431
45	65

## **Lumen Output Multipliers**

Color Temperature: 2700K (0.9), 3000K (0.92), 3500K (0.97), 4000K (1.0)