NIO-4RSL

4" Iolite Round Adjustable Slot Aperture

Source: 14W to 28W LED 800lm to 2500lm

Type Project Catalog No. **Notes**

PRODUCT DESCRIPTION

4" lolite LED downlights require a dedicated lolite new construction or remodel housing. Adjustable slot aperture focus the beam spread through 1-3/4" x 1-3/8" opening.

FEATURES

- 800lm, 1000lm, 1500lm, 2000lm or 2500lm LED packages
- 2700K, 3000K, 3500K, 4000K, 5000K @ 90+ CRI
- Comfort Dim (warm dimming) also available in 800lm only
- Flood optic, narrow flood and spot optics (included)
- 5-Year limited warranty

SPECIFICATION

Construction: Trims are constructed of heat dissipating, die-cast aluminum. The aluminum die-cast LED heat sink is threaded to fit the trim and transfer heat.

Mounting: Luminaire includes friction blades to mount securely to housing.

OPTICS

800-1000Im: Three field changeable optics (spot, narrow flood and flood) are included with each LED module. Premium 10° TIR narrow spot optic assembly also available (Click Here for more information). Optional frosted and TIR optics are also available. **1500-2500lm:** Three field changeable TIR optics (spot, narrow flood and flood) are included with each LED module.

ELECTRICAL

Lumens / Wattage: 800lm / 14W, 1000lm / 14W, 1500lm / 20W, 2000lm / 24W, 2500lm / 28W

Color Temperature: 2700K, 3000K, 3500K, 4000K, 5000K

Color Rendering Index: 90+CRI

Operating Temperature: Specified by housing

Lifetime: 50,000 hours @ L70

Comfort Dim: Comfort Dim color tunes the temperature from a bright 3100K, to a romantic and comfortable 2000K on a

gradual, even curve. Available in 800lm only.

Dimming: Specified by housing

COMPATIBLE HOUSINGS

Luminaires are compatible with respective lolite housings manufactured by Nora Lighting.

CATALOG NO.	DESCRIPTION	LUMENS / WATTAGE
NHIOICD-48	ICAT New Construction	800-1000lm / 14W
NHIOICDCP-48	Chicago Plenum	800-1000lm / 14W
NHRIOIC-48	ICAT Remodel	800-1000lm / 14W
NHIOICD-415	ICAT New Construction	1500lm / 20W
NHIOICDCP-415	Chicago Plenum	1500lm / 20W
NHIOICD-420	ICAT New Construction	2000lm / 24W
NHIOICDCP-420	Chicago Plenum	2000lm / 24W
NHIOICD-425	ICAT New Construction	2500lm / 28W
NHIOICDCP-425	Chicago Plenum	2500lm / 28W

Accessories: Luminaires will accommodate (1) he holder is required, see accessories page. Flush m compatible with new construction housing only.

LABELS AND LISTINGS

- cULus Listed for Damp Locations
- **ENERGY STAR certified**
- 5-Year Limited Warranty
- RoHS Compliant
- Certified to the high efficacy requirements of California Title 24 JA8-2022









5000K LFD modules in 800lm are while supplies last

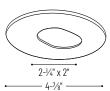








PRODUCT IMAGES & DIMENSIONS



NIO-4RSL

Round Adjustable Slot Aperture Adjustability:

New Construction: 40° (800-1000lm) / 25° (1500-2500lm) Remodel: 25° (800-1000lm)



BB Black Slot Aperture Black Flange



BMPW Black Slot Aperture Matte Powder White Flange



HZMPW Haze Slot Aperture

Matte Powder White Flange

Compatible Housings

NHIOICD-48 = ICAT New Construction / 800-1000lm / 14W NHIOICDCP-48 = Chicago Plenum / 800-1000lm / 14W NHRIOIC-48 = ICAT Remodel / 800-1000lm / 14W NHIOICD-415 = ICAT New Construction / 1500lm / 20W NHIOICDCP-415 = Chicago Plenum / 1500lm / 20W NHIOICD-420 = ICAT New Construction / 2000lm / 24W NHIOICDCP-420 = Chicago Plenum / 2000lm / 24W NHIOICD-425 = ICAT New Construction / 2500lm / 28W

NHIOICDCP-425 = Chicago Plenum / 2500lm / 28W

Housing Type



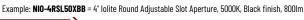
MPW Matte Powder White Aperture Matte Powder White Flange

ex louver and (1) translucent deco collar or opaque snoot, no accessory
ount mud ring is available to give the appearance of a trimless reflector,

4" Iolite Round Adjustable Slot Aperture - Dedicated Housing Required

Reflector Type	Color Temp.	Finish	Lumens / Wattage
NIO-4RSL = Round Adjustable Slot Aperture	50X = 5000K* CDX = Comfort Dim [†]	BB = Black / Black BMPW = Black / Matte Powder White HZMPW = Haze / Matte Powder White MPW = Matte Powder White	(blank) = 800lm / 14W
	27X = 2700K 30X = 3000K 35X = 3500K 40X = 4000K 50X = 5000K		/10 = 1000lm / 14W /HL = 1500-2500lm (varies by housing)

Comfort Dim available in 800lm only and 1" lolite uses a different dimming curve than 2" & 4" lolite





4" lolite Accessories

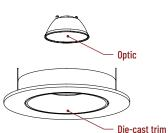
4" Iolite Round Adjustable Slot Aperture

Type **Project** Catalog No. **Notes**

FIELD CHANGEABLE OPTICS

lolite luminaires include spot, narrow flood and flood optics. Optics can be changed in the field by removing LED module from die-cast trim. Optional frosted and TIR optics are also available. Note: Frosted and Premium TIR optics are not compatible with /HL LED modules.









Frosted Filter-Optic

NIO-REFL38FR 60° Optic NIO-REFL60FR 73° Optic

Not compatible with /HL LED module.



22° Optic

26° Optic

Premium TIR Optics

NIO-REFLTIR15 NIO-REFLTIR25

Not compatible with /HL, Comfort Dim (CDX) LED modules or Hex Cell Louver.

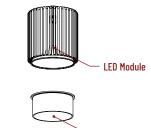


10° TIR Optic Assembly

Specialized narrow spot LED module assembly is also available. Requires LE4 housing, Click Here for more information.

ACCESSORIES

lolite accessories can be added at any point in the design process. Accessories easily install between LED module and die-cast trim. Luminaire will accommodate (1) hex louver and (1) collar accessory, no accessory holder required.







Translucent Decorative Collar

NIO-AS14(color) 5/8" length NIO-AS19(color) 3/4" length NIO-AS26(color) 1" length <u>Color</u>:

AM (amber), BLU (blue), FR (frosted), R (red)

Translucent collars color the aperture with the specified color while producing white general light. Collars are available in different lengths. Use to add interest, create a theme, match a theme or define a space.



Opaque Collar Snoot

NIO-AS14(color) 5/8" length NIO-AS19(color) 3/4" length NIO-AS26(color) 1" length

MPW (matte powder white), WH (white)

Opaque snoot greatly reduces aperture brightness while preserving light output.



Hex Cell Louver

NIO-HC Black

Hex cell louver subtly reduces aperture brightness by reducing light output by about 20%.

Hex cell louver is not compatible with TIR optics.

FLUSH MOUNT

4" lolite trims can be installed flush with the drywall for a flush mount appearance. A flush mount mud ring is installed after the drywall and a professional drywall finisher floats the ceiling to blend in the mud ring.



Flush Mount Mud Ring

NIO-FMMR-4R Round Mud Ring

Mounts reflector flush to ceiling with flange visible. Mud ring attaches to drywall. Only for use with NHIOICD-48 or NHIOICDCP-48 new construction housings and NIO-4R trims. Dimensions: 7-1/8" diameter 1/2" thick

